













- Direct line voltage 120-277V Not compatible with ballasts
- Omnidirectional: 290° beam angle
- Exceptional efficacy 132 LPW in Cool White
- Frosted diffuser maintains low glare
- Optional lamp extender available for use in larger fixtures
- Suitable for use in totally enclosed fixtures



























A23 PRODUCT FEATURES

Suitable for Enclosed Fixtures



This A23 lamp replaces a 200W Inc. and is suitable for use in enclosed fixtures. Its high lumen output and exceptional efficacy make it an ideal choice for bollard, post top, low bay and other outdoor applications. An optional lamp extender is also available for use in larger fixtures.

Omnidirectional Lighting

provides a fuller distribution than other LED lamps.




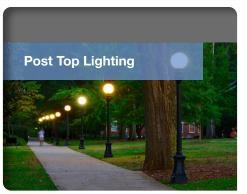





A23 25W 277V E26 TITANIUM LED SERIES









\triangleleft
- 1
4
#
4
(1)
-

SPECIFICATIONS

Product Model	97972 25HID/830/277V/E26	97973 25HID/840/277V/E26	97974 25HID/850/277V/E26
Туре	A23	A23	A23
Base	E26	E26	E26
Power (W)	25	25	25
Voltage - Frequency	120-277V 50/60Hz	120-277V 50/60Hz	120-277V 50/60Hz
Color Temp. (ANSI)	Warm White 3000K	Cool White 4000K	Daylight 5000K
CRI (Ra) (typ.)	82	82	82
Typical lumens (lm)	3200	3300	3400
Efficacy (LPW)	128	132	136
Beam Angle	290°	290°	290°
Dimmable	No	No	No
Power Factor	0.9	0.9	0.9
Rated Lifetime - L70 (hrs.)	50,000	50,000	50,000
Temperature Rating	-4°F/-20°C - 95°F/35°C	-4°F/-20°C - 95°F/35°C	-4°F/-20°C - 95°F/35°C
Dia. x MOL	3.23"x6.34" (82x161mm)	3.23"x6.34" (82x161mm)	3.23"x6.34" (82x161mm)
Weight (lb. / g)	1.04lb. / 470g	1.04lb. / 470g	1.04lb. / 470g

^{*} Suitable for use in totally enclosed fixtures

** Suitable for damp locations. Not for use where directly exposed to weather or water