Project Name:	Туре:
Part Number:	Date:



032524

SelectDrive External Driver T8

FEATURES


- Replacement for 2' / 3' / 4' / Ubent T8 fluorescent lamp
- Ultra-high efficacy up to 158 LPW
- Flicker Free (percent flicker and flicker index are less than three percent)
- Utilizes existing lamp holders shunted or non-shunted
- Opaque glass lens reduces glare
- 310° wide light emitting area
- Suitable for use with select GREEN CREATIVE lamps. See complete list in below "COMPATIBLE LAMP" table
- Field select from three lumen outputs using SelectDrive technology
- 0-10V dimming (dims to OFF)*
- Meets NSF Requirements (use of a shatter guard required)
- Parallel output driver requires no minimum lamp load to operate properly
- Suitable for use in enclosed fixture and damp location
- Fixture operating temperature: -4°F to 95°F (-20°C to 35°C)
- Lamp ambient temperature: -4°F to 113°F (-20°C to 45°C)
- Rated lifetime (L70) up to: 60,000hrs
- 5 year limited warranty** / 10 year available (see EXTENDED WARRANTIES table for information)
- Suitable for all indoor general lighting applications







FOCUS FEATURE



Selectable output						
Output	Low	Med	High			
Current	210mA	250mA	300mA			

SPE	SPECIFICATIONS										
Product	Model	Max. Lamp Quantity	Input Voltage	1 1 1	Max.Input Current (A)		Output Current (mA)	Dim	Max Case Temperature (°C/°F)	Power Factor	THD
35896	15T8T5HEDRIVER/SD/2CH	2	120-277V	50/60	0.31	30-48VDC	300mA/250mA/210mA (+/-5%) *2	0-10V	90/194	0.9	<20%
35897	15T8T5HEDRIVER/SD/4CH	4	120-277V	50/60	0.60	30-48VDC	300mA/250mA/210mA (+/-5%) *4	0-10V	90/194	0.9	<20%

* This lamp might not be compatible with all dimmers. Please visit www.greencreative.com for compatibility information.

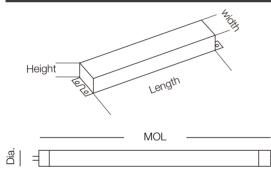
** Please visit www.greencreative.com for Limited Warranty terms

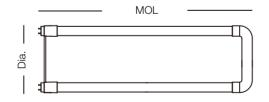
Note: Factory setting at highest lumen output.



SPEC	CIFICATIONS	- LAN	1P							
Product	Model	Nominal Length	Equiv.	Life (hrs)	Wattage	Lumens	ССТ	CRI	Efficacy (LPW)	Beam Angle
35675	14T8/4F/835/EXT	4'	32W	60,000	14	2,000	3500K	82	143	220°
37126	14T8/4F/840/EXT/R	4'	32W	60,000	14	2,050	4000K	82	146	220°
37127	14T8/4F/850/EXT/R	4'	32W	60,000	11.5	2,050	5000K	82	146	220°
98331 37121	11.5T8/4F/830/EXT 11.5T8/4F/830/EXT/R	4'	32W	60,000	11.5	1,600	3000K	82	139	220°
98332	11.5T8/4F/835/EXT	4'	32W	60,000	11.5	1,650	3500K	82	143	220°
98333 37123	11.5T8/4F/840/EXT 11.5T8/4F/840/EXT/R	4'	32W	60,000	11.5	1,700	4000K	82	148	220°
37124	11.5T8/4F/850/EXT/R	4'	32W	60,000	11.5	1,700	5000K	82	148	220°
98328	10.5T8/3F/830/EXT	3'	25W	60,000	10.5	1,450	3000K	82	138	220°
98329	10.5T8/3F/835/EXT	3'	25W	60,000	10.5	1,500	3500K	82	143	220°
98330	10.5T8/3F/840/EXT	3'	25W	60,000	10.5	1,600	4000K	82	152	220°
98326	9.5T8/2F/835/EXT	2'	17W	60,000	9.5	1,400	3500K	82	147	220°
98327	9.5T8/2F/840/EXT	2'	17W	60,000	9.5	1,500	4000K	82	158	220°
35671	9.5T8/2F/850/EXT	2'	17W	60,000	9.5	1,500	5000K	82	158	220°
98337	14.5T8U6/830/EXT	U-6	32W	60,000	14.5	2,000	3000K	82	138	220°
35461	14.5T8U6/835/EXT	U-6	32W	60,000	14.5	2,000	3500K	82	138	220°
98338	14.5T8U6/840/EXT	U-6	32W	60,000	14.5	2,200	4000K	82	152	220°

DIMENSION & WEIGHT





Product	Model	Length	Width	Height
35896	15T8T5HEDRIVER/SD/2CH	9-1/2"	1-5/16"	1-3/16"
35897	15T8T5HEDRIVER/SD/4CH	9-1/2"	1-5/16"	1-3/16"

Model	9.5T8/2F/xxx/EXT	10.5T8/3F/xxx/EXT	11.5T8/4F/xxx/EXT 11.5T8/4F/xxx/EXT/R 14T8/4F/xxx/EXT 14T8/4F/xxx/EXT/R
Base	G13	G13	G13
MOL	23-3/4"	35-3/4"	47-3/4"
Dia.	1-1/8"	1-1/8"	1-1/8"
Weight	0.26lb	0.4lb	0.49lb

Model	14.5T8U6/xxx/EXT
Base	G13
MOL	22-7/16"
Dia.	7-1/16"
Weight	0.56lb

Where xxx means 824-965 which indicates CRI and color temperature



LAMP & SelectDrive EXTERNAL DRIVER LUMEN OUTPUT GUIDE

	Lamp & Driver system lumen output (based on 4000K)								
LED Lamp model	15T8T5HEDRIVER/SD/2CH 15T8T5HEDRIVER/SD/4CH								
	Low(Power)	Low(Lumens)	Med(Power)	Med(Lumens)	High(Power)	High(Lumens)			
14T8/4F/8XX/EXT, 14T8/4F/xxx/EXT/R	9.8	1,400 lm	11.7	1,650 lm	14.0	2,050 lm			
11.5T8/4F/8XX/EXT, 11.5T8/4F/xxx/EXT/R	8.1	1,150 lm	9.6	1,400 lm	11.5	1,700 lm			
10.5T8/3F/8XX/EXT	7.4	1,000 lm	8.8	1,250 lm	10.5	1,600 lm			
9.5T8/2F/8XX/EXT	6.7	1,000 lm	7.9	1,200 lm	9.5	1,500 lm			
14.5T8U6/8XX/EXT	9.2	1,400 lm	11.2	1,700 lm	14.5	2,200 lm			

ORDERING INFORMATION

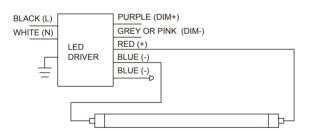
		Master Carton		Shipping Carton			
Product Series	Case QTY	Case Dimensions (LxWxH)	Case Weight	Case QTY	Case Dimensions (LxWxH)	Case Weight	
14T8/4F/8XX/EXT	N.A	N.A	N.A	25	49-1/4" x7-7/8" x 7-7/8"	14.6 lb	
14T8/4F/8XX/EXT/R	N.A	N.A	N.A	25	49-1/4" x7-7/8" x 7-7/8"	13.67 lb	
11.5T8/4F/8XX/EXT	N.A	N.A	N.A	25	49-1/4" x7-7/8" x 7-7/8"	14.6 lb	
11.5T8/4F/8XX/EXT/R	N.A	N.A	N.A	25	49-1/4" x7-7/8" x 7-7/8"	13.67 lb	
10.5T8/3F/8XX/EXT	N.A	N.A	N.A	25	37-7/16" x7-7/8" x 7-7/8"	11.24 lb	
9.5T8/2F/8XX/EXT	N.A	N.A	N.A	25	25" x 6-1/8" x 5"	5.73 lb	
14.5T8U6/8XX/EXT	1	23-5/8" x 8-1/4" x1-3/4"	1.12 lb	12	24-7/16" x 17-1/8" x 10-5/8"	13.45 lb	
15T8T5HEDRIVER/SD/2CH	6	9-7/8" x 5-5/8" x 2-3/4"	5.69 lb	24	11-7/8" x 10-5/6" x 6-11/16"	22.82 lb	
15T8T5HEDRIVER/SD/4CH	6	9-7/8" x 5-5/8" x 2-3/4"	6.22 lb	24	11-7/8" x 10-5/6" x 6-11/16"	24.69 lb	

INSTALLATION

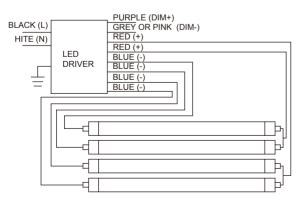
Double-ended Installation

- For shunted & non-shunted lamp holders
- Not polarity sensitive, lamps can be wired at either end

1 LAMP



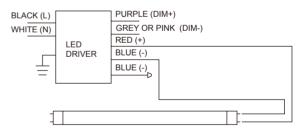
4 LAMPS



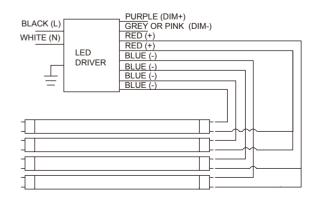
Single-ended Installation

- For non-shunted lamp holders only
- Not polarity sensitive, pins can accept'+' or '-'

1 LAMP



4 LAMPS

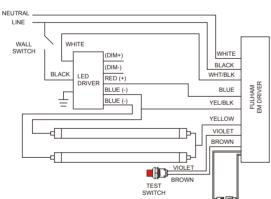




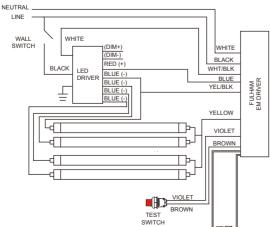
ACCE	SSORY ORDERING	INFORMATION			
Product	Model	Description	Pictures	Dimensions	Compatible Skus
35797	FU10W/T5T8/EXT/EMDRIVER	FHSCP-UNV-10.7WL		15-3/8" 14-11/16" PHSCP-UNV-10.7NL 2-5/8"	9.5T8/2F/8xx/EXT 10.5T8/3F/8xx/EXT 11.5T8/4F/8xx/EXT 14.5T8/4F/8xx/EXT 14.5T8/06/8xx/EXT/R 11.5T8/4F/8xx/EXT/R 14T8/4F/8xx/EXT/R
35799	FU17W/T5T8/EXT/EMDRIVER	FHSCP-UNV-17WL		19-3/16" 19-3/16" 18-9/16" 18-9/16" 19-3/16" 3"	14.5T8U6/8xx/EXT
37934	8EMINVERTER	California Title 20 Compliant 8W Emergency LED Inverter (Field Installation)	Can the	9-1/2" 9-1/2" 9-1/2" 9-1/2" 9-1/2" 9-1/2" 1-3/4"	9.5T8/2F/8xx/EXT 10.5T8/3F/8xx/EXT 11.5T8/4F/8xx/EXT 11.5T8/4F/8xx/EXT/R 14T8/4F/8xx/EXT 14T8/4F/8xx/EXT 14T8/4F/8xx/EXT 14.5T8U6/8xx/EXT
37935	21EMINVERTER	California Title 20 Compliant 21W Emergency LED Inverter (Field Installation)			9.5T8/2F/8xx/EXT 10.5T8/3F/8xx/EXT 11.5T8/4F/8xx/EXT 11.5T8/4F/8xx/EXT/R 14T8/4F/8xx/EXT 14T8/4F/8xx/EXT 14T8/4F/8xx/EXT 14.5T8U6/8xx/EXT

FULHAM EMERGENCY DRIVER INSTALLATION

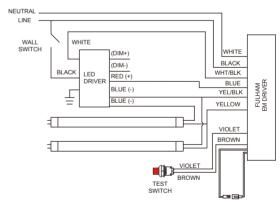
1 LAMP



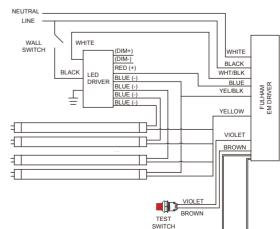
4 LAMPS



1 LAMP



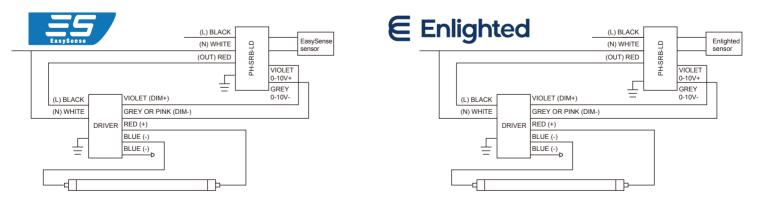
4 LAMPS





CONTRO	L ORDERIN(G INFORMATION	-	
Product	Model	Description	Picture	Dimension
98517	PH-SRB-LD	Xitanium SR Bridge - Side Entry - Field installation and Wiring		4-1/2" 2-3/8" 4-1/2" 2-3/8" 1"
98518	PH-SNS2000CMP	Easy Sense Ceiling Mount Sensor (SNS200) - Field installation and Wiring		0 ^{2²/1²} 1-7/8"
KIT-SU-5E-D-CL	KIT-SU-5E-D-CL	Enlighted SU-5E Micro Sensor With 2-Wire Connection, Connected Lighting - Field installation and Wiring		+ 3/4"+ 7/8" 1/2" 2-3/8" - - - - - - - - - - - - -
KIT-SU-5E-D-IL	KIT-SU-5E-D-IL	Enlighted SU-5E Micro Sensor With 2-Wire Connection, Enlighted One - Field installation and Wiring	Provide a state of the state of	+ 3/4"-+ 7/8" + 7/8" + 3/6" + 2-3/8" +
KIT-SU-5E-D-IOT	KIT-SU-5E-D-IOT	Enlighted SU-5E Micro Sensor With 2-Wire Connection, IoT Node - Field installation and Wiring	The second	+ 3/4"-+ 7/8" + 7/8" + 7/8"
HCMC-SU-5E	HCMC-SU-5E	Carrier for mounting KI-SU-5E-D Micro sensor in thick materials such as drywalls, ceiling tiles, plywood, etc – Field installation	6	$\begin{array}{c} \leftarrow 7/8^{\circ} \rightarrow \\ \hline \\$

COMPATIBLE CONTROL SYSTEMS





DLC KITS REFERENCES	FERENCES
---------------------	----------

		T8 2'		
Model No. (DLC)	Lamp Model	Lamp Qty	External Driver Model	DLC Product I
9.5T8/2F/830/EXT/SD/A2	98325 9.5T8/2F/830/EXT	2		PMPXCJZO
9.5T8/2F/835/EXT/SD/A2	98326 9.5T8/2F/835/EXT	2		P4BO955V
9.5T8/2F/840/EXT/SD/A2	98327 9.5T8/2F/840/EXT	2	35896 15T8T5HEDRIVER/SD/2CH	POYVW40A
9.5T8/2F/830/EXT/SD/A3		3	3	
9.5T8/2F/830/EXT/SD/A4	98325 9.5T8/2F/830/EXT	4	- - 35897 15T8T5HEDRIVER/SD/4CH -	PRTUEK3Y
9.5T8/2F/835/EXT/SD/A3		3		PG7LSAU9
9.5T8/2F/835/EXT/SD/A4	98326 9.5T8/2F/835/EXT	4		PG93I42V
9.5T8/2F/840/EXT/SD/A4		4		PLFLC8LB
9.5T8/2F/840/EXT/SD/A3	98327 9.5T8/2F/840/EXT	3		P58K52JF
		T8 3'		
Model No. (DLC)	Lamp Model	Lamp Qty	External Driver Model	DLC Product I
10.5T8/3F/830/EXT/SD/A2	98328 10.5T8/3F/830/EXT	2		P3P8VZNW
10.5T8/3F/835/EXT/SD/A2	98329 10.5T8/3F/835/EXT	2	35896 15T8T5HEDRIVER/SD/2CH	P3111TMG
10.5T8/3F/840/EXT/SD/A2	98330 10.5T8/3F/840/EXT	2		PG0QUH1P
		T8 4'		
Model No. (DLC)	Lamp Model	Lamp Qty	External Driver Model	DLC Product
11.5T8/4F/830/EXT/SD/A2	98331 11.5T8/4F/830/EXT	2		PB0WC99G
11.5T8/4F/835/EXT/SD/A2	98332 11.5T8/4F/835/EXT	2		PUKVV51F
11.5T8/4F/840/EXT/SD/A2	98333 11.5T8/4F/840/EXT	2	35896 15T8T5HEDRIVER/SD/2CH	PI89WO4G
11.5T8/4F/850/EXT/SD/A2	98334 11.5T8/4F/850/EXT	2		PB7UGCCY
11.5T8/4F/830/EXT/SD/A3	98331 11.5T8/4F/830/EXT	3		PXJ2Z8UT
11.5T8/4F/835/EXT/SD/A3	98332 11.5T8/4F/835/EXT	3		PW2IYK0A
11.5T8/4F/840/EXT/SD/A3	98333 11.5T8/4F/840/EXT	3	35897 15T8T5HEDRIVER/SD/4CH	PG8XG2JQ
11.5T8/4F/850/EXT/SD/A3	98334 11.5T8/4F/850/EXT	3		PNIX2U7P
11.5T8/4F/830/EXT/SD/A4	98331 11.5T8/4F/830/EXT	4		PZ9SP47O
11.5T8/4F/835/EXT/SD/A4	98332 11.5T8/4F/835/EXT	4		PK2U4HQC
11.5T8/4F/840/EXT/SD/A4	98333 11.5T8/4F/840/EXT	4	35897 15T8T5HEDRIVER/SD/4CH	PGWK4I29
11.5T8/4F/850/EXT/SD/A4	98334 11.5T8/4F/850/EXT	4		PJXTLKXT
11.5T8/4F/830/EXT/SD/RC/A2	37121 11.5T8/4F/830/EXT/R	2		S-CBNEVP
11.5T8/4F/835/EXT/SD/RC/A2	37122 11.5T8/4F/835/EXT/R	2		S-ALKF85
1.5T8/4F/840/EXT/SD/RC/A2	37123 11.5T8/4F/840/EXT/R	2	35896 15T8T5HEDRIVER/SD/2CH	S-4N31KU
11.5T8/4F/850/EXT/SD/RC/A2	37124 11.5T8/4F/850/EXT/R	2		S-CMWZLX
1.5T8/4F/830/EXT/SD/RC/A3	37121 11.5T8/4F/830/EXT/R	3		S-EL80FM
11.5T8/4F/835/EXT/SD/RC/A3	37122 11.5T8/4F/835/EXT/R	3		S-TODL4B
11.5T8/4F/840/EXT/SD/RC/A3	37123 11.5T8/4F/840/EXT/R	3	35897 15T8T5HEDRIVER/SD/4CH	S-6LCW80
11.5T8/4F/850/EXT/SD/RC/A3	37124 11.5T8/4F/850/EXT/R	3		S-WO1U9G



DLC KITS REFERENC	CES
-------------------	-----

		T8 4'		
Model No. (DLC)	Lamp Model	Lamp Qty	External Driver Model	DLC Product ID
11.5T8/4F/830/EXT/SD/RC/A4	37121 11.5T8/4F/830/EXT/R	4		S-WO8LTI
11.5T8/4F/835/EXT/SD/RC/A4	37122 11.5T8/4F/835/EXT/R	4	35897 15T8T5HEDRIVER/SD/4CH	S-AWSUH1
11.5T8/4F/840/EXT/SD/RC/A4	37123 11.5T8/4F/840/EXT/R	4		S-BXR91Z
11.5T8/4F/850/EXT/SD/RC/A4	37124 11.5T8/4F/850/EXT/R	4		S-LWSODP
14T8/4F/840/EXT/SD/RC/A2	37126 14T8/4F/840/EXT/R	2		S-VR8FZN
14T8/4F/850/EXT/SD/RC/A2	37127 14T8/4F/850/EXT/R	2	35896 15T8T5HEDRIVER/SD/2CH	S-45TEQU
14T8/4F/830/EXT/SD/RC/A3	37257 14T8/4F/830/EXT/R	3		S-PJBDU0
14T8/4F/835/EXT/SD/RC/A3	37125 14T8/4F/835/EXT/R	3		S-C1T8K3
14T8/4F/840/EXT/SD/RC/A3	37126 14T8/4F/840/EXT/R	3	15T8T5HEDRIVER/SD/4CH	S-23J4S7
14T8/4F/850/EXT/SD/RC/A3	37127 14T8/4F/850/EXT/R	3		S-XW3G0K
14T8/4F/830/EXT/SD/RC/A4	37257 14T8/4F/830/EXT/R	4		S-QAE30W
14T8/4F/835/EXT/SD/RC/A4	37125 14T8/4F/835/EXT/R	4		S-NBFU7A
14T8/4F/840/EXT/SD/RC/A4	37126 14T8/4F/840/EXT/R	4	- 15T8T5HEDRIVER/SD/4CH S-	
14T8/4F/850/EXT/SD/RC/A4	37127 14T8/4F/850/EXT/R	4		S-TMVHOW
14T8/4F/835/EXT/SD/A2	35675 14T8/4F/835/EXT	2		PNNJWLZ9
14T8/4F/840/EXT/SD/A2	98335 14T8/4F/840/EXT	2	35896 15T8T5HEDRIVER/SD/2CH	P4NK8EEG
14T8/4F/850/EXT/SD/A2	98336 14T8/4F/850/EXT	2		P3DHVMIY
14T8/4F/835/EXT/SD/A3		3		P9U4974V
14T8/4F/835/EXT/SD/A4	35675 14T8/4F/835/EXT	4	35897 15T8T5HEDRIVER/SD/4CH	PI6JH2Q9
14T8/4F/840/EXT/SD/A3		3		P142KC70
14T8/4F/840/EXT/SD/A4	98335 14T8/4F/840/EXT	4	35897 15T8T5HEDRIVER/SD/4CH	PUISHFA0
14T8/4F/850/EXT/SD/A3		3		PPPXBJX4
14T8/4F/850/EXT/SD/A4	98336 14T8/4F/850/EXT	4	35897 15T8T5HEDRIVER/SD/4CH	PRBFINQR

T8 Ubent				
Model No. (DLC)	Lamp Model	Lamp Qty	External Driver Model	DLC Product ID
14.5T8U6/830/EXT/SD/A2	98337 14.5T8U6/830/EXT		35896 15T8T5HEDRIVER/SD/2CH	P5PKVVLU
14.5T8U6/835/EXT/SD/A2	35461 14.5T8U6/835/EXT	2		PE95JD8I
14.5T8U6/840/EXT/SD/A2	98338 14.5T8U6/840/EXT			P9PVFQ76
14.5T8U6/850/EXT/SD/A2	98339 14.5T8U6/850/EXT			P2EDHWH3

Where xxx means 824-965 which indicates CRI and color temperature

Note: All rights reserved. All sizes and specifications are subject to change at any time without notice.



COMPATIBILITY WITH FULHAM EMERGENCY DRIVER				
Туре	FULHAM EM DRIVER	Lumen output level at EM mode		
	Model No	FHSCP-UNV-10.7WL	FHSCP-UNV-17WL	
	9.5T8/2F/8XX/EXT	113%	-	
Т8	10.5T8/3F/8XX/EXT	102%	_	
	11.5T8/4F/8XX/EXT, 11.5T8/4F/8XX/EXT/R	93%	-	
	14T8/4F/8XX/EXT, 14T8/4F/8XX/EXT/R	76%	-	
	14.5T8U6/8XX/EXT	74%	117%	

EXTENDED WARRANTIES**			
Model	Description***		
9.5T8/2F/EXT/10YEARWARRANTY	10 Year warranty for 9.5T8/2F/8xx/EXT/yy		
10.5T8/3F/EXT/10YEARWARRANTY	10 Year warranty for 10.5T8/3F/8xx/EXT/yy		
11.5T8/4F/EXT/10YEARWARRANTY	10 Year warranty for 11.5T8/4F/8xx/EXT/yy		
14T8/4F/EXT/10YEARWARRANTY	10 Year warranty for 14T8/4F/8xx/EXT/yy		
14.5T8/U6/EXT/10YEARWARRANTY	10 Year warranty for 14.5T8U6/8xx/EXT/yy		

** Warranty based on a maximum of 4,368 annual operating hours (per year for ten years) and exposure to a maximum fixture operating temperature of 80°F / 27°C. *** xx – Refers to the CCT yy – Refers to model generations within the same nominal performance. Typically blank, 'R', or 'RC'