Project Name:	Туре:
Part Number:	Date:



032824

SCAN ME

or Click Here

# SelectDrive External Driver T5

## FEATURES

- Replacement for 2' / 3' / 4' / T5 fluorescent lamp
- Ultra-high efficacy up to 158 LPW
- Flicker Free (percent flicker and flicker index are less than three percent)
- Utilizes existing lamp holders shunted or non-shunted
- Plastic and aluminum design meets NSF requirements and eliminates breakage
- 270° wide light emitting area
- Suitable for use with select GREEN CREATIVE lamps. See complete list in below "COMPATIBLE LAMP" table
- Field select from three lumen outputs using SelectDrive technology
- 0-10V dimming (dims to OFF)\*
- Meets NSF Requirements
- Parallel output driver requires no minimum lamp load to operate properly
- Suitable for use in enclosed fixture and damp location
- Fixture operating temperature: -4°F to 113°F (-20°C to 45°C)
- Lamp ambient temperature: -4°F to 131°F (-20°C to 55°C)
- Rated lifetime (L70): 60,000hrs
- 5 year limited warranty\*\* / 10 year available (see EXTENDED WARRANTIES table for information)
- Suitable for all indoor general lighting applications
- Lamp and driver DLC listed as a system (4' T5 lamp based systems only; DLC does not qualify 2' or 3' T5 lamps at this time)




## FOCUS FEATURE



Selectable output						
Output	Low	Med	High			
Current	210mA	250mA	300mA			

SPE	SPECIFICATIONS										
Product	Model	Max. Lamp Quantity	Input Voltage	Input Freq. (Hz)	Max.Input Current (A)		Output Current (mA)	Dim	Max Case Temperature (°C/°F)	Power Factor	THD
35896	15T8T5HEDRIVER/SD/2CH	2	120-277V	50/60	0.31	30-48VDC	300mA/250mA/210mA (+/-5%) *2	0-10V	90/194	0.9	<20%
35897	15T8T5HEDRIVER/SD/4CH	4	120-277V	50/60	0.60	30-48VDC	300mA/250mA/210mA (+/-5%) *4	0-10V	90/194	0.9	<20%

\*\* Please visit www.greencreative.com for Limited Warranty terms

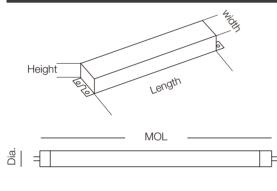




SPEC	SPECIFICATIONS - LAMP									
Product	Model	Nominal Length	Equiv.	Life (hrs)	Wattage	Lumens	ССТ	CRI	Efficacy (LPW)	Beam Angle
98312	13.5T5HE/4F/830/EXT	4'	28W	60,000	13.5	1,800	3000K	82	133	140°
98313	13.5T5HE/4F/835/EXT	4'	28W	60,000	13.5	1,850	3500K	82	137	140°
98314	13.5T5HE/4F/840/EXT	4'	28W	60,000	13.5	2,000	4000K	82	148	140°
98310	11T5HE/3F/835/EXT	3'	21W	60,000	11	1,550	3500K	82	141	140°
98311	11T5HE/3F/840/EXT	3'	21W	60,000	11	1,650	4000K	82	150	140°
98307	9.5T5HE/2F/835/EXT	2'	14W	60,000	9.5	1,400	3500K	82	147	140°
98308	9.5T5HE/2F/840/EXT	2'	14W	60,000	9.5	1,500	4000K	82	158	140°

\* This lamp might not be compatible with all dimmers. Please visit www.greencreative.com for compatibility information. \*\* Please visit www.greencreative.com for Limited Warranty terms. Note: Factory setting at highest lumen output.

### **DIMENSION & WEIGHT**



Product	Model	Length	Width	Height
35896	15T8T5HEDRIVER/SD/2CH	9-1/2"	1-5/16"	1-3/16"
35897	15T8T5HEDRIVER/SD/4CH	9-1/2"	1-5/16"	1-3/16"

Model	9.5T5HE/2F/xxx/EXT	11T5HE/3F/xxx/EXT	13.5T5HE/4F/xxx/EXT
Base	G5	G5	G5
MOL	22"	34"	45-3/4"
Dia.	11/16"	11/16"	11/16"
Weight	0.17lb	0.26lb	0.33lb

Where xxx means 824-965 which indicates CRI and color temperature

### LAMP & SelectDrive EXTERNAL DRIVER LUMEN OUTPUT GUIDE

LED Lamp model	Lamp & Driver system lumen output (based on 4000K)							
	15T8T5HEDRIVER/SD/2CH 15T8T5HEDRIVER/SD/4CH							
	Low(Power)	Low(Lumens)	Med(Power)	Med(Lumens)	High(Power)	High(Lumens)		
13.5T5HE/4F/8XX/EXT	9.5	1,400 lm	11.3	1,650 lm	13.5	2,000 lm		
11T5HE/3F/8XX/EXT	7.7	1,100 lm	9.2	1,300 lm	11.0	1,650 lm		
9.5T5HE/2F/8XX/EXT	6.7	1,000 lm	7.9	1,200 lm	9.5	1,500 lm		

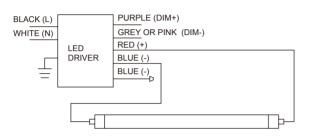


## INSTALLATION

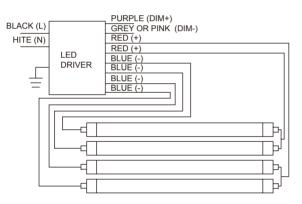
#### Double-ended Installation

- For shunted & non-shunted lamp holders
- Not polarity sensitive, lamps can be wired at either end

#### 1 LAMP



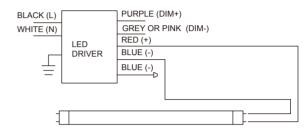
#### 4 LAMPS



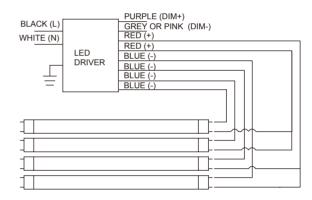
#### Single-ended Installation

- For non-shunted lamp holders only
- Not polarity sensitive, pins can accept +' or '-'

#### 1 LAMP



#### 4 LAMPS



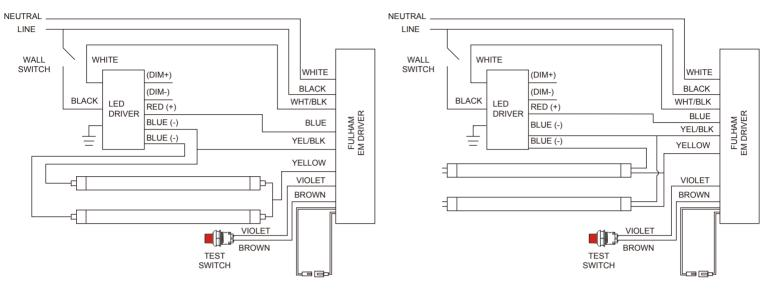
ACCE	ACCESSORY ORDERING INFORMATION								
Product	Model	Description	Pictures	Dimensions	Compatible Skus				
35797	FU10W/T5T8/EXT/EMDRIVER	FHSCP-UNV-10.7WL	Ċ	1-1/2" 15-2/9" 14-1//6" FreiCin-Law 16 7WL 2-5/9"	9.5T5HE/2F/8xx/EXT 11T5HE/3F/8xx/EXT 13.5T5HE/4F/8xx/EXT				
37934	8EMINVERTER	California Title 20 Compliant 8W Emergency LED Inverter (Field Installation)	Car		9.5T5HE/2F/8xx/EXT 11T5HE/3F/8xx/EXT 13.5T5HE/4F/8xx/EXT				
37935	21EMINVERTER	California Title 20 Compliant 21W Emergency LED Inverter (Field Installation)			9.5T5HE/2F/8xx/EXT 11T5HE/3F/8xx/EXT 13.5T5HE/4F/8xx/EXT				



## FULHAM EMERGENCY DRIVER INSTALLATION

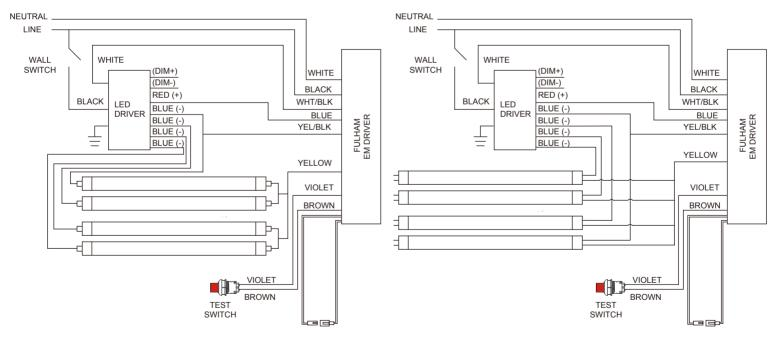


#### 1 LAMP



#### 4 LAMPS

#### 4 LAMPS





COMPATIBILITY WITH FULHAM EMERGENCY DRIVER						
	FULHAM EM DRIVER	Lumen output level at EM mode				
Туре	Model No	FHSCP-UNV-10.7WL				
	9.5T5HE/2F/8XX/EXT	113%				
T5	11T5HE/3F/8XX/EXT	97%				
	13.5T5HE/4F/8XX/EXT	79%				

### **EXTENDED WARRANTIES\*\***

Model	Description***
9.5T5/2F/EXT/10YEARWARRANTY	10 Year warranty for 9.5T5HE/2F/8xx/EXT/yy
11T5/3F/EXT/10YEARWARRANTY	10 Year warranty for 11T5HE/3F/8xx/EXT/yy
13.5T5/4F/EXT/10YEARWARRANTY	10 Year warranty for 13.5T5HE/4F/8xx/EXT/yy
15T8T5HEDRIVER/10YEARWARRANTY/2CH	10 Year warranty for 15T8T5HEDRIVER/2CH/yy
15T8T5HEDRIVER/10YEARWARRANTY/4CH	10 Year warranty for 15T8T5HEDRIVER/4CH/yy

\*\* Warranty based on a maximum of 4,368 annual operating hours (per year for ten years) and exposure to a maximum fixture operating temperature of 80°F / 27°C. \*\*\* xx – Refers to the CCT yy – Refers to model generations within the same nominal performance. Typically blank, 'R', or 'RC'

#### **DLC KITS REFERENCES**

T5HE 4'								
Model No. (DLC)	Lamp Model	Lamp Qty	External Driver Model	DLC Product ID				
13.5T5HE/4F/830/EXT/SD/A2	98312 13.5T5HE/4F/830/EXT			PYNWAT0U				
13.5T5HE/4F/835/EXT/SD/A2	98313 13.5T5HE/4F/835/EXT	2	2	35896 15T8T5HEDRIVER/SD/2CH	PIQEFADZ			
13.5T5HE/4F/840/EXT/SD/A2	98314 13.5T5HE/4F/840/EXT			PLE7OV3O				
13.5T5HE/4F/830/EXT/SD/A3		3		P8J77KKV				
13.5T5HE/4F/830/EXT/SD/A4	98312 13.5T5HE/4F/830/EXT	4		P2TOBKJB				
13.5T5HE/4F/835/EXT/SD/A3		3		PFKUCEE2				
13.5T5HE/4F/835/EXT/SD/A4	98313 13.5T5HE/4F/835/EXT	4	35897 15T8T5HEDRIVER/SD/4CH	PB4ZDTLJ				
13.5T5HE/4F/840/EXT/SD/A3		3		P85IRU14				
13.5T5HE/4F/840/EXT/SD/A4	98314 13.5T5HE/4F/840/EXT	4		PKOG2NG0				

### **ORDERING INFORMATION**

Product Series		Master Carton		Shipping Carton					
Product Series	Case QTY	Case Dimensions (LxWxH)	Case Weight	Case QTY	Case Dimensions (LxWxH)	Case Weight			
15T8T5HEDRIVER/SD/2CH	6	9-7/8" x 5-5/8" x 2-3/4"	5.69 lb	24	11-7/8" x 10-5/6" x 6-11/16"	22.82 lb			
15T8T5HEDRIVER/SD/4CH	6	9-7/8" x 5-5/8" x 2-3/4"	6.22 lb	24	11-7/8" x 10-5/6" x 6-11/16"	24.69 lb			
9.5T5HE/2F/xxx/EXT	6	23" x 2-1/2" x 1-3/4"	1.4lb	24	25-3/16" x 5-13/16" x 4-13/16"	6.2lb			
11T5HE/3F/xxx/EXT	6	34-13/16" x 2-1/2" x 1-3/4"	2.1lb	24	37" x 5-13/16" x 4-13/16"	9.3lb			
13.5T5HE/4F/xxx/EXT	6	46-5/8" x 2-1/2" x 1-3/4"	2.7lb	24	48-13/16" x 5-13/16" x 4-13/16"	12.3lb			
22T5HO/4F/xxx/EXT	6	46-5/8" x 2-1/2" x 1-3/4"	2.7lb	24	48-13/16" x 5-13/16" x 4-13/16"	12.3lb			

Where xxx means 824-965 which indicates CRI and color temperature

Note: All rights reserved. All sizes and specifications are subject to change at any time without notice.