Project Name:	Type:
Part Number:	Date:



3N1 9" SURFACE MOUNT

SPECIFICATION FEATURES

- Mechanical Die cast aluminum heat sink, Polycarbonate trim, Smooth diffuse polycarbonate lens. Galvanized steel bracket mounts to industry standard 4" junction boxes from below the ceiling.
- Electrical Universal 120-277V or 120V only, 50/60 Hz drivers available. Universal voltage, 0-10V drivers are dimmable to 5%. 120V drivers are dimmable to 10% using TRIAC or ELV dimmers.
- Optical Edge lighting technology featuring a PMMA light guide plate and smooth polycarbonate lens ensures an even light emitting surface. 110° beam angle. Using SelectKelvin technology, field select color temperature between 3000K/3500K/4000K with a minimum of 90 CRI.
- Thermal Die cast heat sink maximizes passive thermal management and achieves a L70 rated lifetime of 50,000 hours. Ambient temperature rated from -22°F to 95°F (-30°C to 35°C).
- Compliance and Warranty ETL Classified and Listed for wet locations. Certified air-tight per ASTM 283-04. IC Rated for direct contact with insulation. Complies with FCC 47CFR Part 15B consumer limits for EMI/RFI emissions. Compliant with NFPA® 70, NEC® Section 410.16 (A)(3) and 410.16 (C)(5). 5 year parts warranty for complete fixture.















BENEFITS

- Installs almost anywhere with Air-Tight, IC and Wet Location ratings
- Three mounting options, with J-box, recessed housing or direct ceiling
- Field selectable CCT
- 0-10V or 120V dimmable

APPLICATIONS

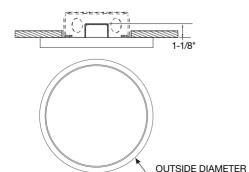
- Commercial Offices, Common Areas, Vestibules, Storage Closets
- Residential Bathrooms, Laundry Rooms, Kitchens, Closets, Garages
- Hospitality Hallways, Bathrooms, Bedrooms, Storage Rooms

ORDERING INFORMATION					
Series	Size	CRI	ССТ	Dimming	
♂ 3N1 3 N 1	У 9 9" 1250lm	₹ 90 CRI 90	CCTS Selectable CCT 3000/3500/4000K	☐ DIM120V 120V Forward and Reverse Phase Dimming	
				☐ DIM010UNV Universal 120-277V, 0-10V dimming	

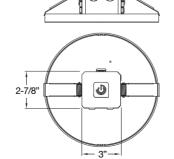
Note: Factory setting at 3500K CCT.

INE DRAWINGS

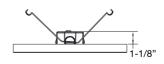
J-Box



SHOWN WITH 3N1/ACC/JBOX



SHOWN WITH 3N1/ACC/56CAN



Ceiling Cutout			
Minimum	Maximum		
Ø4-3/8"	Ø7-1/2"		



3N1 9" SURFACE MOUNT

INSTALLATION METHODS

Junction Box Mount



5/6" Recessed Housing

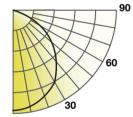




TECHNICAL INFORMATION						
Dimming	Input Voltage	Input Frequency	Input Current	Input Power	THD Power	Power Factor
DIM120V	120V	50 / 60Hz	0.127A max	16.5W	<20%	>0.9
DIMO10V/INIV	120V	E0 / 60U-	0.125A max 16.5W		<20%	.00
DIM010VUNV	277V	50 / 60Hz	0.062A max	10.500	<20%	>0.9

PHOTOMETRY

3N1/9/90/CCTS/DIM120V (3500K Selected)



Lumens: 1,314 lm CBCP: 454 cd Power: 16.5 W Efficacy: 80 lm/W CRI: 90+

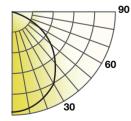
Spacing Criteria: 1.26 Beam Angle: 113°

Candlepower Distribution			
Angle (°)	Average (cd)		
10	453		
20	425		
30	388		
40	337		
50	276		
60	201		
70	124		
80	52		
90	0		

Initial Footcandles					
Height (ft)	Fc	Diameter (ft)			
8	11	24.4			
10	7	30.4			
12	5	36.5			
14	3	42.6			
16	3	48.7			

Zonal Lumen Summary					
Zone	Lumens	%Fixture			
0-30	355	27%			
0-40	583	45%			
0-60	1,033	79%			
0-90	1,314	100%			

3N1/9/90/CCTS//DIM010UNV (3500K Selected)



Lumens:1,277 lm **CBCP**: 440 cd Power: 15.2 W Efficacy: 84 lm/W CRI: 90+

Spacing Criteria: 1.28 Beam Angle: 114°

Candlepowe	r Distribution
Angle (°)	Average (cd)
10	439
20	412
30	377
40	328
50	267
60	196
70	122
80	52
90	0

Initial Footcandles					
Height (ft)	Height (ft) Fc				
8	10	24.8			
10	7	31.0			
12	5	37.2			
14	3	43.4			
16	3	49.6			

Zonal Lumen Summary					
Zone	Lumens	%Fixture			
0-30	0-30 344 27				
0-40	566	45%			
0-60	1,004	79%			
0-90	1,277	100%			



3N1 9" SURFACE MOUNT

NOMINAL PERFORMANCE						
	3N1/9/90/CCTS/DIM/xxxx					
CCT	3000K 3500K 4000K				00K	
Dimming	120V Dimming	0-10V	120V Dimming	0-10V	120V Dimming	0-10V
Output	15.9W	16.2W	16.5W	15.2W	16.1W	15.4W
Lumens	1,278	1,206	1,314	1,277	1,333	1,285
LPW	80	75	80	84	83	84

ACCESSORY ORDERING INFORMATION						
Product	Model	Description	Pictures	Dimensions		
35475	3N1/TRM/9/BL	9" 3N1 - Black Trim	0	Ø9°		
35476	3N1/TRM/9/BZ	9" 3N1 - Bronze Trim (Not for use outdoor)	0	R R 11/16"		
35477	3N1/TRM/9/BN	9" 3N1 - Brushed Nickel Trim (Not for use outdoor)				
35479	3N1/ACC/56CAN	5-6" Can Installation Accessories				
35480	3N1/ACC/JBOX	Direct Mount Accessory J-Box	100 N	2-5/8° 2-7/8°		
37934	8EMINVERTER	California Title 20 Compliant 8W Emergency LED Inverter (Field Installation) Not compatible with 120V dimming models		9-1/2" 1-3/4" 5/9 1/2"		
37935	21EMINVERTER	California Title 20 Compliant 21W Emergency LED Inverter (Field Installation)		23-5/8" 13		
98003	23EMDRIVER	California Title 20 Compliant 23W Emergency LED Driver (Field Installation)		2-3/16° 2-3/16° 24-3/8° 24-3/8° 24-3/8°		

ORDERING GUIDE	
Product	Model
35464	3N1/9/90/CCTS/DIM120V
35468	3N1/9/90/CCTS/DIM010UNV

Note: All rights reserved. All sizes and specifications are subject to change at any time without notice.