G25 6W DIM. TITANIUM LED SERIES











- Perfect for decorative retrofit needs
- Omnidirectional: 250° beam angle
- U High efficacy 80 LPW in Warm White
- Powerful 480 lumens in 2700K
- Comfortable warm diffused light
- Smooth dimming with existing installations




















TRADITIONAL INCANDESCENT LIGHTING EFFECT



G25 6W DIM. TITANIUM LED SERIES









SPECIFICATIONS

Product Model	97729 6G25DIM/827/R
Туре	G25
Base	E26
Power (W)	6
Voltage - Frequency	120V 50/60Hz
Color Temp. (ANSI)	Soft White 2700K
CRI (Ra) (typ.)	80
Typical lumens (lm)	480
Efficacy (LPW)	80
Beam Angle	250°
Dimmable	Yes*
Power Factor	0.7
Rated Lifetime - L70 (hrs.)	25,000
Temperature Rating	-4°F/-20°C - 95°F/35°C
Dia. x MOL	3.15"x4.45" (80x113mm)
Weight (lb. / g)	0.15lb. / 70g

^{*} List of tested dimmer switches available on website

** Not intended for use in totally enclosed fixtures

*** Suitable for damp locations. Not for use where directly exposed to weather or water