4" DOWNLIGHT 10W TITANIUM CRISPLED SERIES



























- Suitable for installation in 4" housing
- Wet location rated
- Exceptional color rendering CRI 90
- Richer reds and natural skin tones (R9 64, R13 95)
- Smooth dimming with existing dimmers
- GU24 connector available











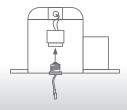


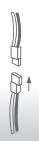


DOWNLIGHT PRODUCT FEATURES

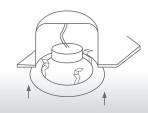
Installation Method

1.

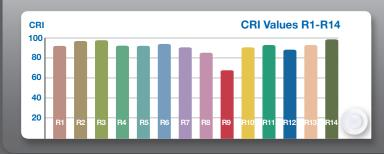




3.



Exceptional Color Rendering




The CRISP SERIES DOWNLIGHT 10W lamp features a typical CRI the whole spectrum. Its exceptional R9-R14 values (R9 & R13) provide redder reds, natural looking skin tones and whiter whites. In addition, this lamp's color temperatures fall within a 4-step Macadam ellipse to ensure minimal color deviation across

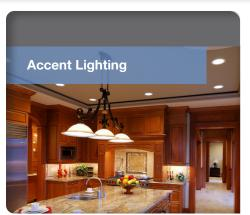
4" DOWNLIGHT 10W TITANIUM CRISP LED SERIES



Ref.#: DS237-4DL-10W-110917







SPFCI	FICAT	IONS**

Product Model	97988 10DL4DIM/927	97989 10DL4DIM/930	97990 10DL4DIM/940	
Туре	4" Downlight	4" Downlight	4" Downlight	
Base	E26 / LED Adapter (GU24 optional)	E26 / LED Adapter (GU24 optional)	E26 / LED Adapter (GU24 optional)	
Power (W)	10	10	10	
Voltage - Frequency	120V 60Hz	120V 60Hz	120V 60Hz	
Color Temp. (ANSI)	Soft White 2700K	Warm White 3000K	Cool White 4000K	
CRI (Ra)	90	90	90	
R9 / R13 (typ.)	64 / 95	64 / 95	64 / 95	
Typical lumens (lm)	700	700	700	
Efficacy (LPW)	70	70	70	
Beam Angle	100°	100°	100°	
Dimmable	Yes***	Yes***	Yes***	
Housing Compatibility	Most 4" housing	Most 4" housing	Most 4" housing	
Power Factor	0.9	0.9	0.9	
Rated Lifetime - L70 (hrs.)	50,000	50,000	50,000	
Dia. x MOL	5.43"x2.76"(138x70mm)	5.43"x2.76"(138x70mm)	5.43"x2.76"(138x70mm)	
Weight (lb. / g)	0.38lb. / 173g	0.38lb. / 173g	0.38lb. / 173g	

 $^{^{\}ast}$ Savings per lamp based on \$0.11 / kw energy cost, 12 hrs / day lamp usage, \$4 incandescent with 1000-hr lifetime, \$18 LED with 50,000-hr lifetime

^{**} Specification data is preliminary and may be subject to change *** List of tested dimmer switches available on website